



In 1978, belted chain was introduced into the Noffsinger production line. Our belted chain and components have a wide range of applications, including agricultural harvesters (potato, tomato, carrot, onion, sugar beet, etc.), crop sizers, grading and sorting lines, rock pickers/separators, as well as in continuous operation processing plants.

# **BELTING TYPES**



Noffsinger belting is manufactured to strict tolerance for use in belted chain. Common pitches include (mm) 28, 32, 36, 40, 42, 45, 50, 56, 60, 64, 150, 180. Additional profiles & pitches are available on request.



### STANDARD PROFILE

Our most common belting option, Standard belting is typically driven on the rods of the web.




## STANDARD DUAL PROFILE (DP)

Similar to Standard Profile, Standard Dual Profile allows the rods to recess into the belting for added bruise protection.



## **HIGH PROFILE (HP)**

High Profile belting allows for driving directly on the belting profile.



## **EXTRA HIGH PROFILE (EHP)**

Same as High Profile, Extra High Profile provides additional contact area for driving the belt.



## **DUAL EXTRA HIGH PROFILE (DEHP)**

Driven like High Profile, DEHP can be driven by the belt while also providing bruise protection like Dual Profile.





## **TUF-SEAL WATER BELT (WB)**

Standard Profile belting with fully encapsulated 1200N fabric weave, specially designed for high moisture and submerged applications.

Standard Profile belting traditionally comes with 900N fabric weave, we also provide it with 1200N fabric for additional tensile strength and increased tear out protection.

# JOINING METHODS - CLIPS






# JOINING METHODS - SKIVE & LAP


# LAP JOINT

Lap joints are available in 2, 3 and 4 pitch configurations. Lap joints are considered one of the more economical joining methods, providing high strength while maintaining most of the belt's flexibility. Rods can be threaded, or fastened by backing plate with a nut and bolt. Lap joints are typically used with larger diameter sprockets.



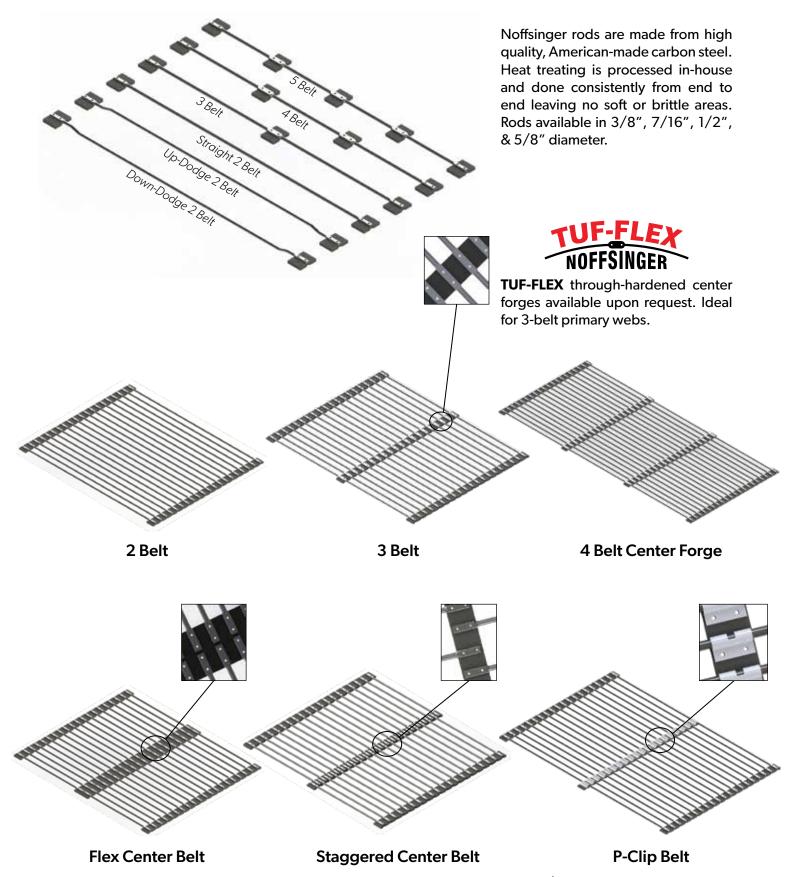
## SKIVE JOINT AND VULCANIZED

Skive joints are considered to be the strongest and most flexible joining method available. Made to reduce the bulkiness of the joint to maintain flexibility, this design is typically used in applications that require smaller diameter sprockets. Skive joints are typically made in a 6 pitch configuration. Rods can be threaded or fastened.



NOFFSINGER MANUFACTURING, INC. Noffsingermfg.com 7

# **ROD/BELT TYPES**



Common configurations are shown above. Rods can be patterned (up dodge, down dodge, plain, choice of covering, flight etc.) according to customer specifications.

NOTTSINGERMANUFACTURING, INC.

# **COVERINGS & FLIGHTS**

## **COVERINGS (BONDED)**



### **Soft Rubber Tube (SRT)**

An economical covering for use in normal applications. Soft rubber tube is durable and offers good bruise protection.



### Rubber Tube (RT)

The most durable of all of the coverings, this product provides adequate bruise protection under challenging conditions



### Plastisol (PC)

Plastisol process bonds the material to the rod giving you excellent long lasting bruise protection.



### **Cushion Cell (C-Cell)**

Also known as Pillow Cushion, this is a moderately priced covering for use in normal applications. Cushion cell offers excellent bruise protection in a product that has moderate durability.



### **Cushion Dome (C-Dome)**

C-Dome provides good all around protection in a wide variety of conditions.



### C-Flex (Bonded)

C-Flex provides very good bruise protection, durability and cleans well.

## **COVERINGS (MOLDED)**



### C-Flex (Molded)

The best all around product, C-Flex provides very good bruise protection is quite durable and cleans well under any conditions.



With Ears


Optional Ears add protection over rod ends.

NOFFSINGER MANUFACTURING, INC.

Noffsingermfg.com

# **COVERING DIMENSIONS**

Diameter for Coverings								
		Rod Diameter						
	2D View	3/8	7/16	1/2	5/8			
SRT	\( \sum_{\text{xin}} \)	.69″	.75″	.88″	1″			
RM			.62″	.75″				
PC	Xin	.62″	.69″	.8″	.94″			
C-Cell	X in		.81″, 1″, 1.62″	]″	1.19″			
RT	Xin	.62″	.69″					
PVC	Xin	.62″	.69″					



## **TURF BELT**

Turf Belt is a great way to create a solid selfsupporting convey system for silage or other fine materials. Rods support the belt eliminating the need for full width idlers or a solid conveyor floor.




# **FLIGHTS**

# STANDARD FLIGHT



# EXTRUDED FLIGHT



With Ears

# RUBBER MOLDED FINGER FLIGHTS




Without Ears With Ears

NOFFSINGER MANUFACTURING, INC. Noffsingermfg.com


# **FLIGHTS**

## "A" FLIGHT



## ROP-9

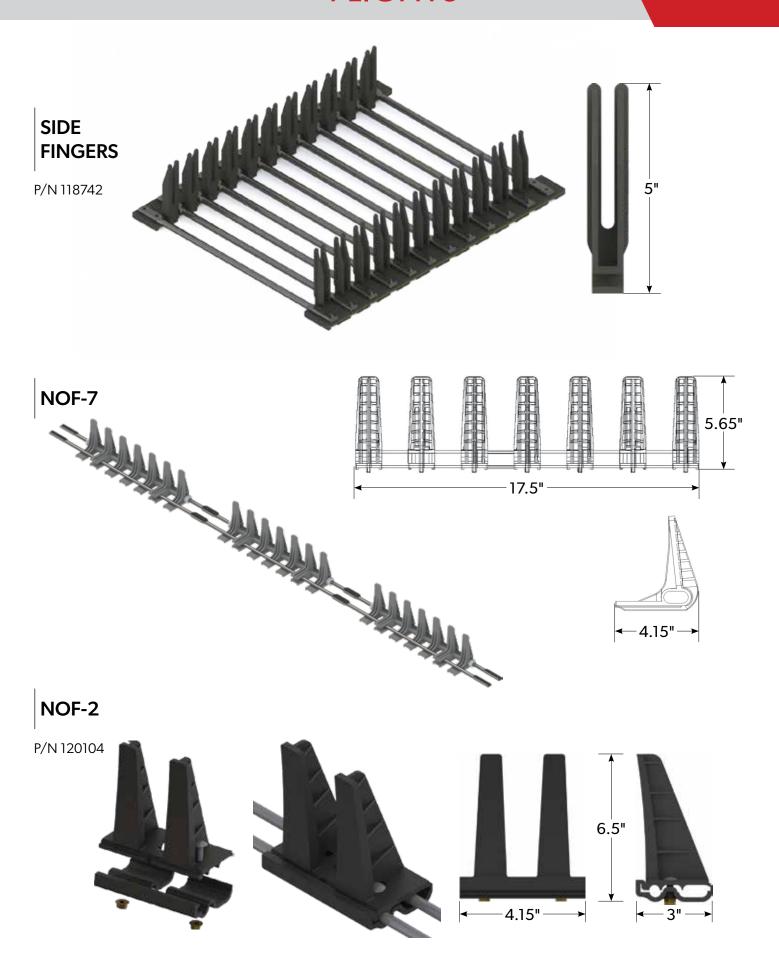
P/N 119319



## ROP-8



# **FLIGHTS**

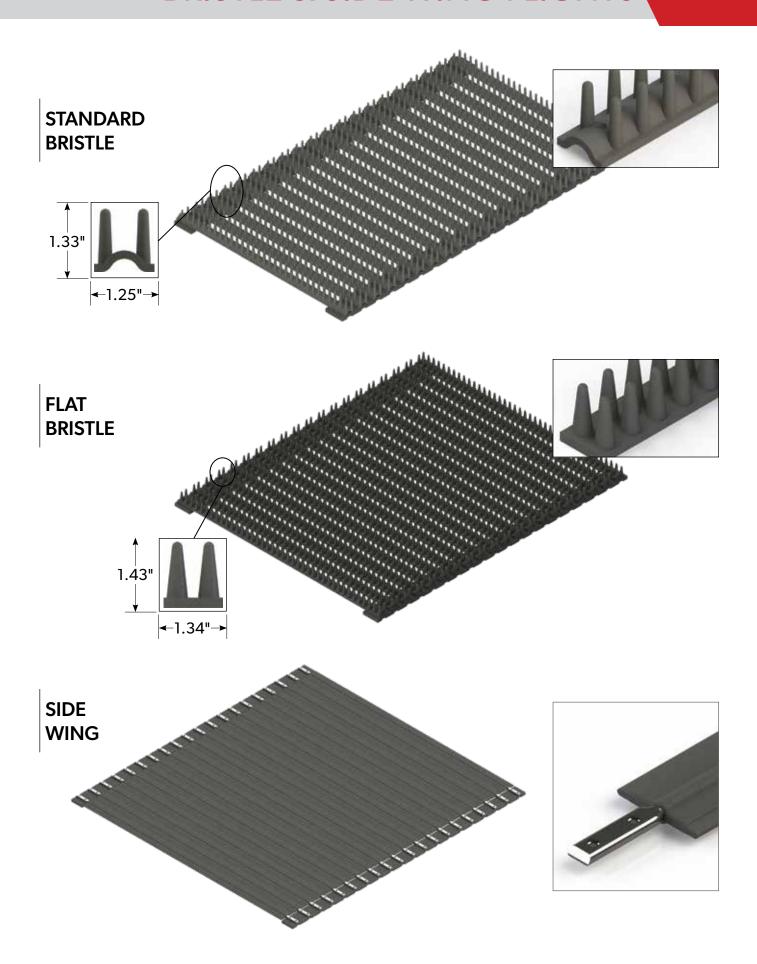


# **FLIGHT DIMENSIONS**

		Rod Diameter					
		3/8	7/16	1/2	5/8		
Standard	<b>X</b> in		1.5″, 2.5″, 3.5″	1.5″, 2.5″, 3.5″			
"A" Flight	Xin	2″, 3″, 4″, 6″	2″, 3″, 4″, 6″	2″, 3″, 4″, 6″			
Side Wing	X in	1.56″, 2.5″, 4.5″	1.56″, 2.5″, 4.5″				
Ext Flight	x in the second	2″, 3″, 4″	2″, 3″, 4″	2″, 3″, 4″	2″, 3″, 4″		

Noffsingermfg.com NOFFSINGER MANUFACTURING, INC.

# **BRISTLE & SIDE WING FLIGHTS**



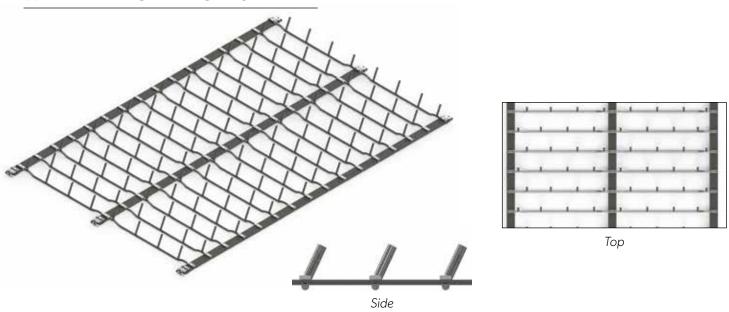
# **SPECIALTY PRODUCTS**

A wide variety of specialty welded products can be fabricated.


## **WELDED FLIGHT**



## **WELDED FINGER FLIGHTS**



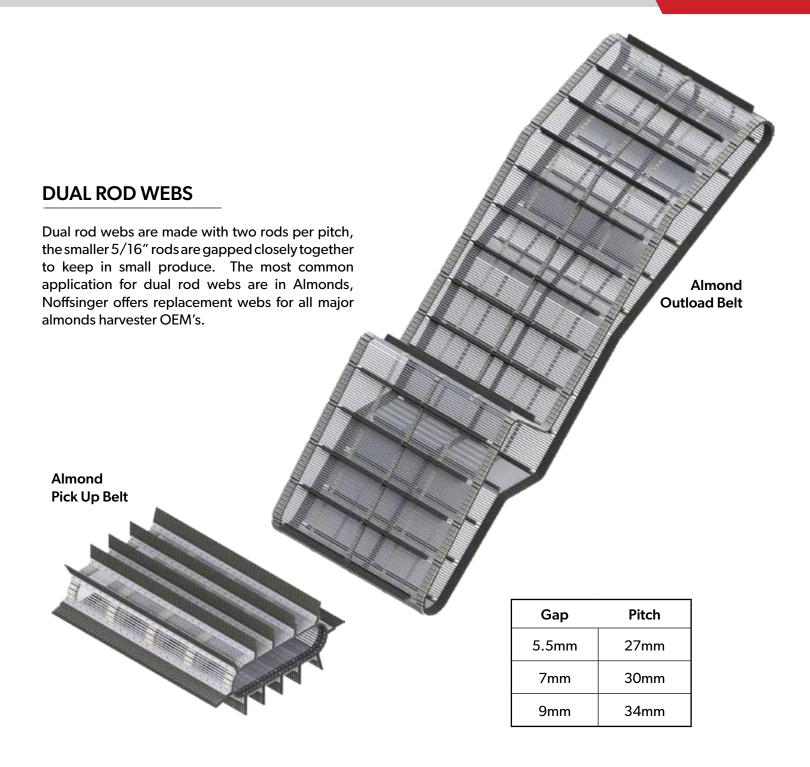
## **ROCK TRAP**



Allows for the release of rocks or debris captured inside belt.

Noffsingermfg.com NoFfsinger MANUFACTURING, INC.

# **SPECIALTY PRODUCTS**



Dual rod flights are specifically made with a wider base to narrow the gap and collect smaller produce, these are offered in multiple heights from 3/4" to 1-3/4"

Two 5/16" steel rods are securely crimped and welded to formed clips which are riveted to the belt.

NOFFSINGER MANUFACTURING, INC. Noffsingermfg.com 17

# **ORDERING INFO**

When placing your order for Belted Chain, please provide the following information.

#### 1. Rod Diameter

38 = 3/8"

44 = 7/16"

50 = 1/2"

62 = 5/8"

Etc.

#### 5. LPR (Links per Roll)

\*all rods and master rod

### 2. Overall Belt Width

1725 = 17-1/4"

3000 = 30"

4200 = 42"

6. Patterns

coverings

\*Reference any up or

down offset rods and

Etc.

### 3. Number of Belts & Belt Size 260 = 2Belts, 60mm wide

275 = 2Belts, 75mm wide

360 = 3Belts, 60mm wide

375 = 3Belts, 75mm wide

Etc.

### 7. Joining Method

HT = Clips

LP = Lap

SK = Skive

VL = Vulcanized.

### 4. Pitch in Millimeters

Available sizes:

18mm-300m.

#### **Notes:**

The following are standard unless requested otherwise.

All belts made with standard profile belting, threaded clips, and 1.25" sprocket run.

### **EXAMPLE OF ORDERING DESCRIPTION**

